# STRUCTURAL DESIGN CONSIDERATIONS FOR A LIGHTWEIGHTED VEHICLE TO ACHIEVE "GOOD" RATING IN IIHS SMALL OVERLAP

Harry Singh Director – Lightweighting EDAG, Inc.



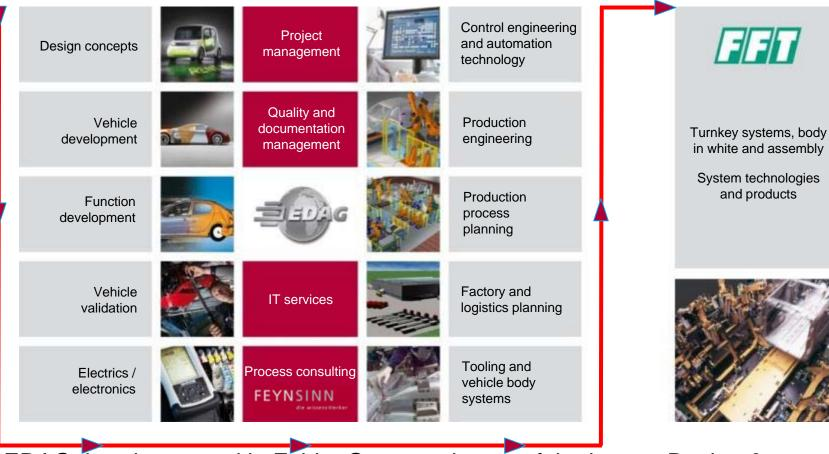






#### PRODUCT DEVELOPMENT

#### **PRODUCTION SOLUTIONS**

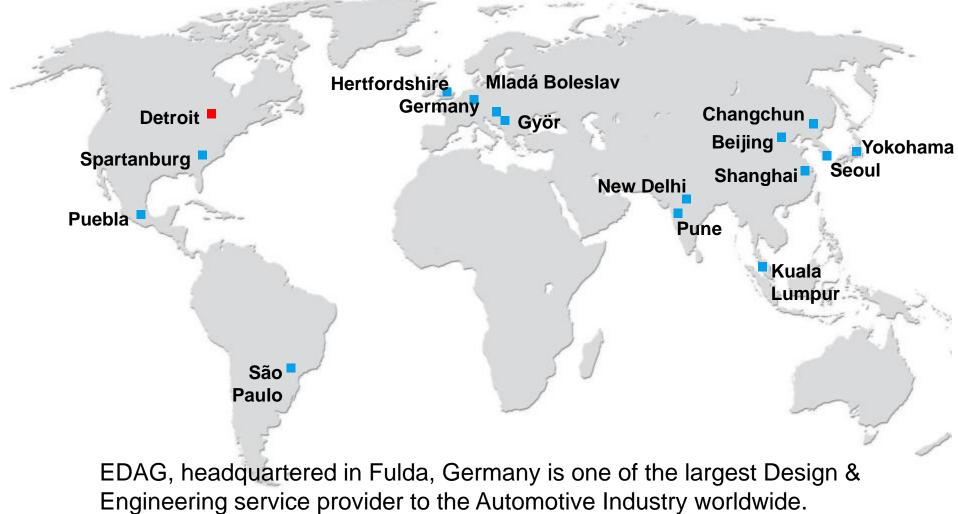


EDAG, headquartered in Fulda, Germany is one of the largest Design & Engineering service provider to the Automotive Industry worldwide. With facilities in Europe, North & South Americas and Asia.

PLANT CONSTRUCTION



#### Wherever You Need Us - Worldwide



With facilities in Europe, North & South Americas and Asia.

#### Partner Companies – on this project



#### (Prime Contractor)

Since its inception, Electricore has had a successful history of collaboration with the departments of Defence, Energy and Transportation in the development, demonstration and deployment of advanced technologies.





#### The Center for Collision Safety and Analysis (CCSA) at George Mason University brings together a strong and richly experienced team of scientists and engineers focused on using advanced technology to understand collisions involving transport vehicles and to develop means to avoid or mitigate them to enhance safety and security. CCSA is associated with the College of Science at George Mason University and the National Center for Manufacturing Science (NCMS).

#### **Presentation Objective**

- The presentation will discuss effective design strategies to identify structural design modifications to achieve 'good' rating for the IIHS Small Overlap Crash.
- 2. The results of a recent study funded by NHTSA will be presented.
- 3. Additional mass and cost implications to meet the IIHS requirement for a Mid-Size Sedan vehicle will be discussed.

	Small Overlap Frontal Crashworthiness Evaluation Crash Test Protocol (Version I)
t	August 2012

INSURANCE INSTITUTE FOR HIGHWAY SAFETY 1005 NORTH GLEBE ROAD ARLINGTON, VA 22201 PHONE 703/247-1500 FAX 703/247-1678

www.iihs.org

## **IIHS Small Overlap (SOL) Test**

- 1. The IIHS SOL test is designed to reproduce what happens when the front corner of a vehicle hits another vehicle or an object like a tree or utility pole, missing the structure rail/frame.
- In this test, a vehicle travels at 40 mph toward a 5-foot tall rigid barrier. A Hybrid III dummy representing an average-size man is positioned in the driver seat. Twenty-five percent of the total width of the vehicle strikes the barrier on the driver side.



### **NHTSA Project Tasks**

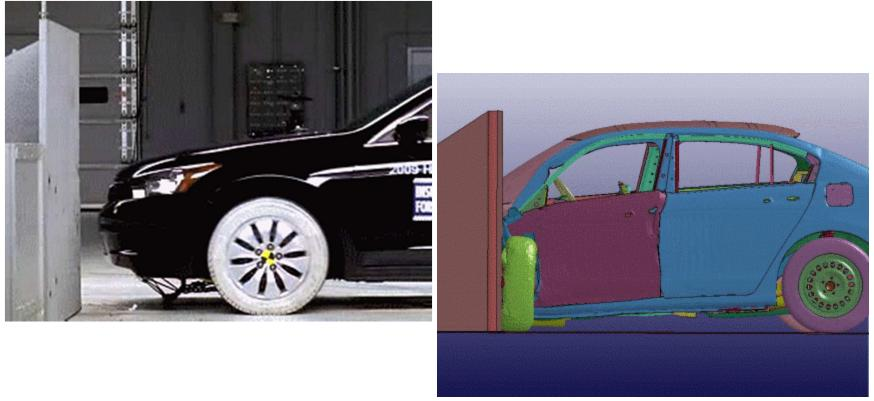
- 1. First task to build and refine a baseline vehicle LSDYNA crash simulation model and correlate with IIHS test results
- 2. Update NHTSA Light Weight Vehicle (LWV) LSDYNA model to accurately predict SOL crash performance
- 3. Design and optimize the LWV structure design so that it will achieve "good" rating for the structural performance and estimate the vehicle mass and cost increase due to this requirement

Light Weighted Vehicle (LWV) was created for NHTSA under contract DTNH22-11-C-00193<sup>[1]</sup>, to identify vehicle mass reduction for years 2017-2025 in support of CAFE standards.

<sup>11</sup> Full report can be accessed at <u>ftp://ftp.nhtsa.dot.gov/CAFE/2017-25\_Final/811666.pdf</u>.


#### Baseline Vehicle 2009 Honda Accord LSDYNA Model Build and Correlation with IIHS SOL Test Results/

First task to build and refine a baseline vehicle LSDYNA crash simulation model and correlate with IIHS test results



#### animation

#### Baseline Vehicle 2009 Honda Accord LSDYNA Model Build and Correlation with IIHS SOL Test Results/




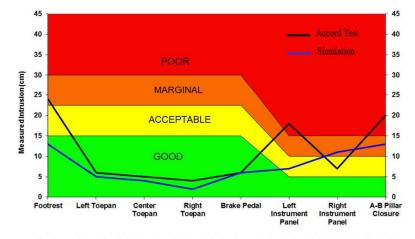






Post-test laboratory vehicle and model of the 2009 Honda Accord for IIHS SOL test





Maximum intrusion in laboratory test and finite element simulation in IIHS SOL frontal impact.

#### Honda Accord 2008, 2009 & 2013 IIHS SOL Tests & Results

CF1001 2008 – 4 Door





CF10021 2009 – 4 Door

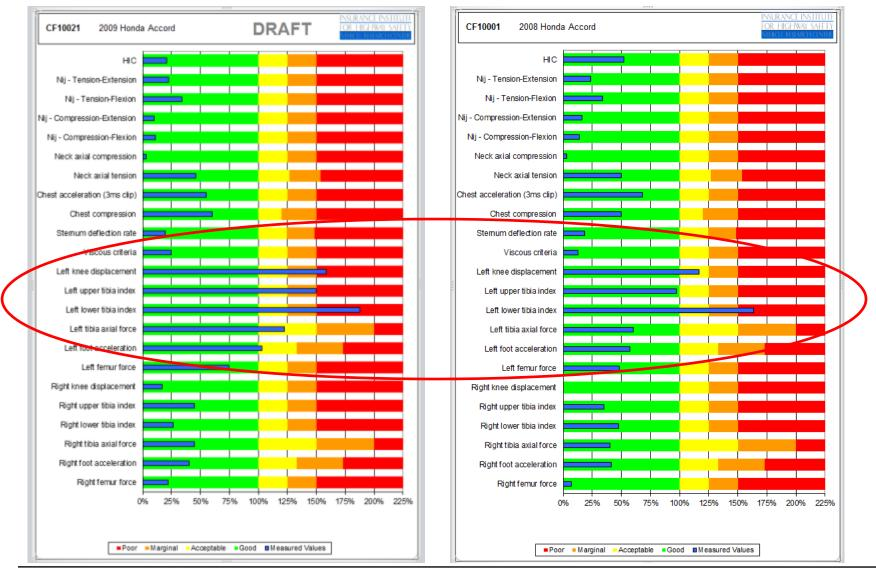
CEN1229 2013 – 4 Door



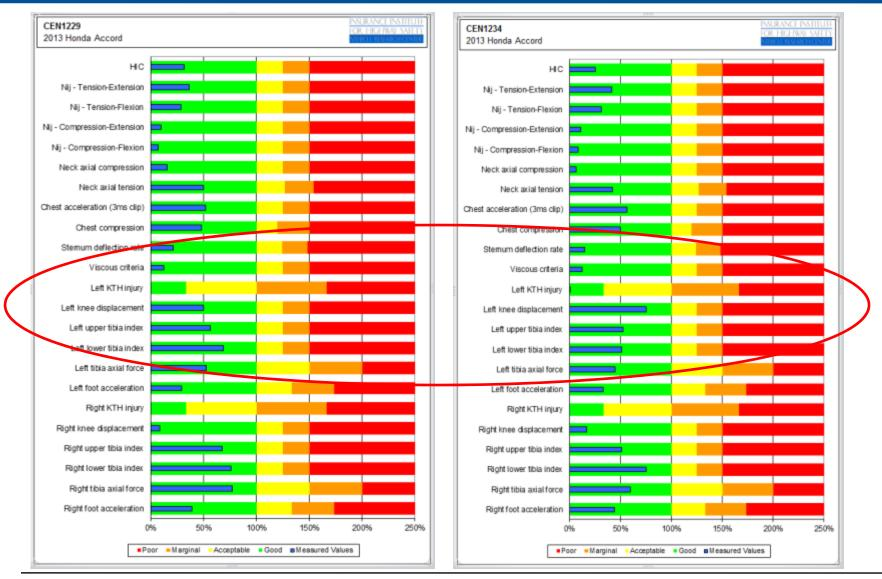
CEN1 2013

CEN1234 2013 – 2 Door

#### Honda Accord 2008, 2009 IIHS SOL Tests Results



#### Honda Accord 2013 IIHS SOL Tests Results

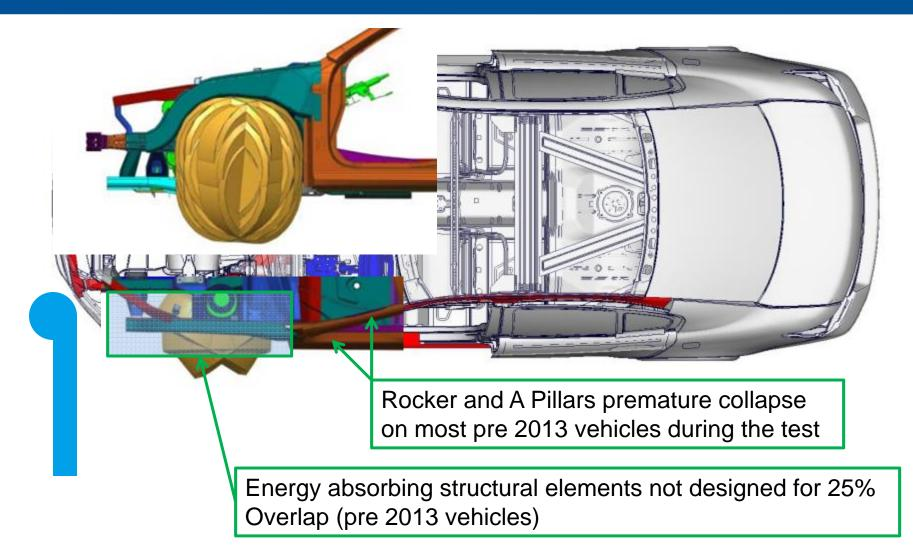


#### IIHS SOL Tests Results; Main Observations

On most vehicles the 25 percent offset barrier is out-board of the main front-rail structure of the vehicle. On review of several IIHS crash videos, it was noticed that vehicles that do not perform well in the test shows the following characteristics:

- The front frame rail structure does not engage the barrier and hence does not play a significant role in slowing the vehicle down.
- There is significant failure of the suspension and drive components, such as control arm, knuckle, drive-shaft, steering link, ball joints, wheel rim and tire.
- The tire wheel assembly is pushed hard into the 'Front Body Hinge Pillar' structure, causing the "A Pillar' and 'Rocker Section' to collapse
- The failures of the 'A Pillar' and the 'Rocker' lead to excessive penetration of the Dash Panel, Instrument Panel and Steering Column/Wheel into the passenger compartment. This collection of structural failures also leads to lateral movement of the steering wheel thus displacing the driver airbag.


#### IIHS SOL Tests Results; Main Observations



#### IIHS SOL Tests Vehicle Structure Design Strategy

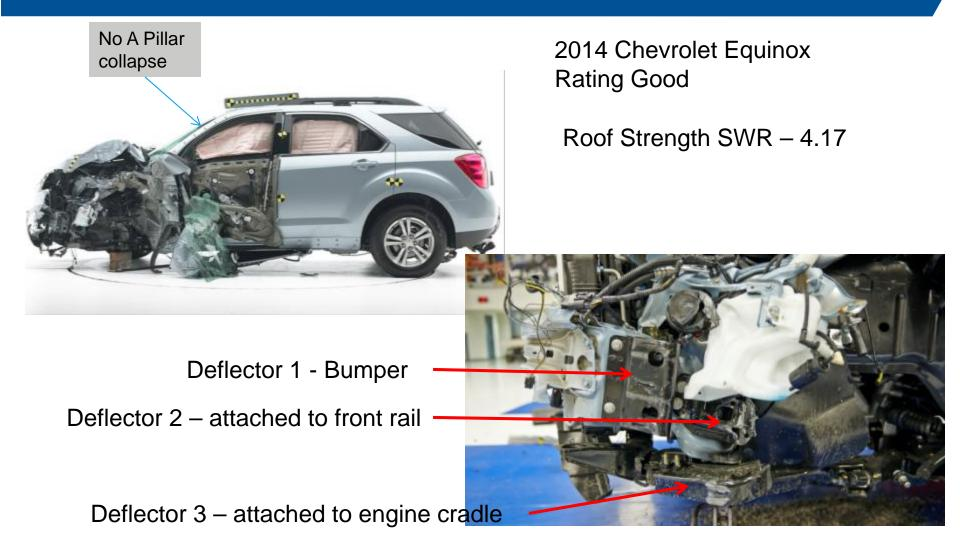
- 1. Redesign front structure to 'Deflect' vehicle off the barrier (reduce impact velocity)
- 2. Add structure to 'Absorb' energy
- 3. 'Reinforce' the passenger compartment structure to reduce excessive deformation

Chevrolet 2014 Equinox – Rating Good Test Video (CEN1401) Acura 2014 MDX – Rating Good Test Video (CEN1339)

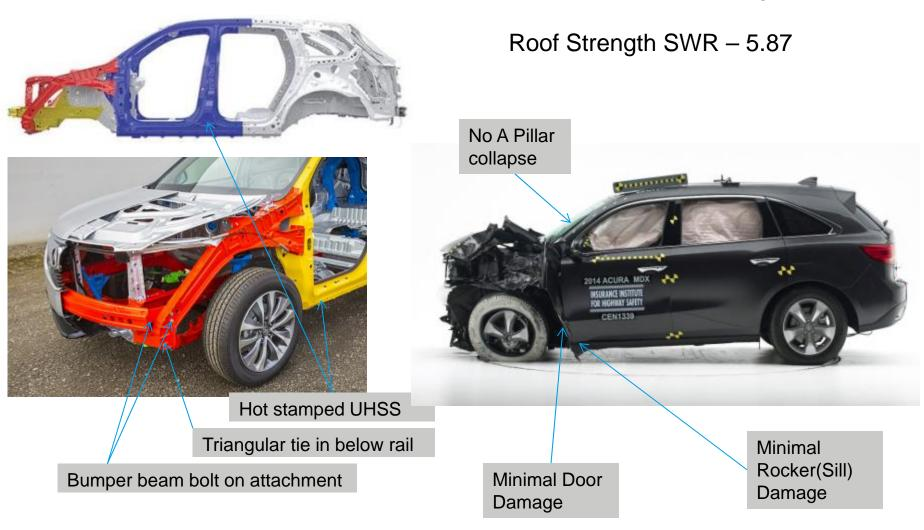




## IIHS SOL Test – 2014 Chevrolet Equinox (CEN1401) Vehicle Structure Design Strategy



# IIHS SOL Test – 2014 Chevrolet Equinox (CEN1339) Vehicle Structure Design Strategy



2014 Acura MDX – Rating Good

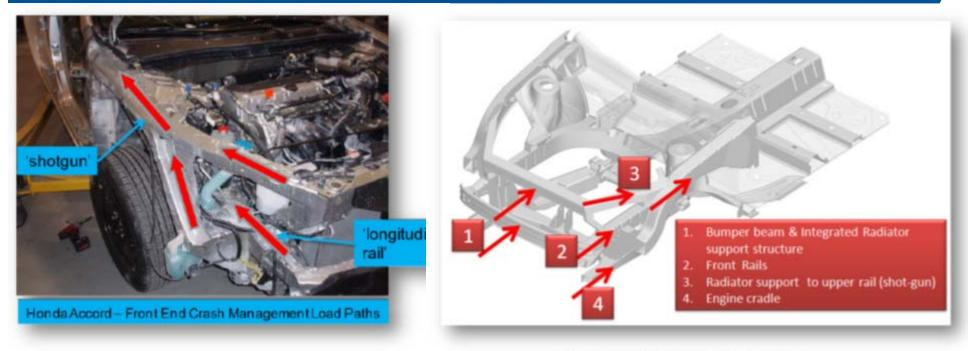
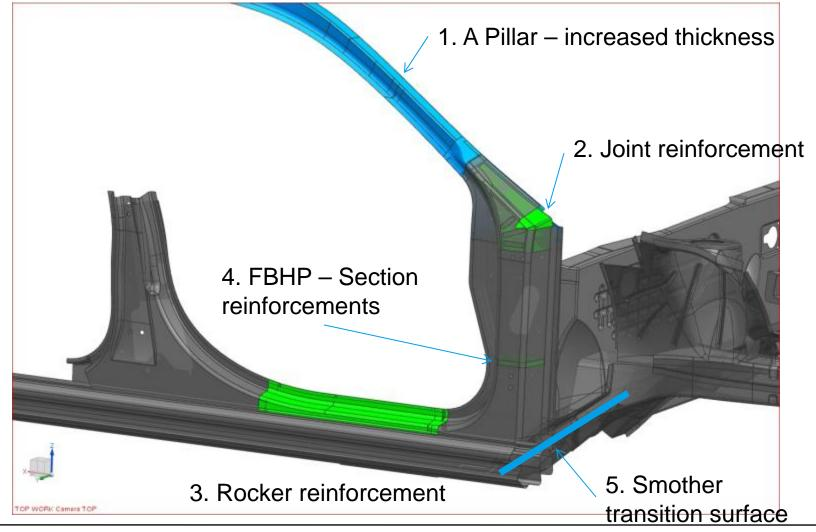
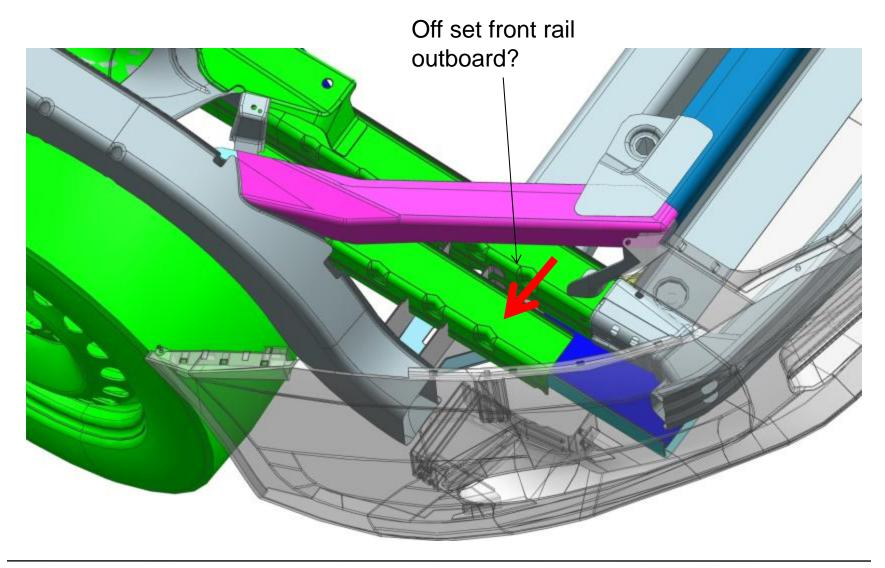


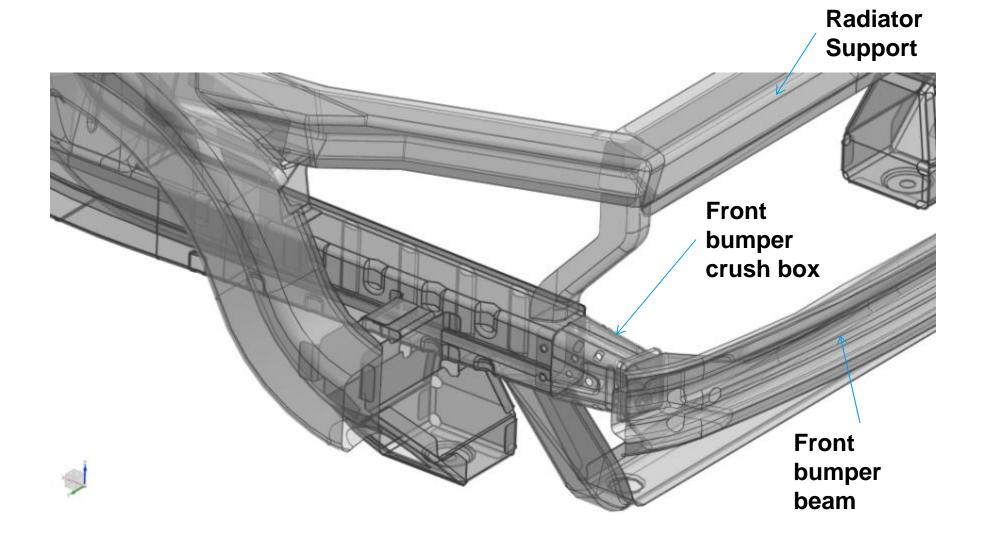
Figure 88: Honda Accord Front Structure

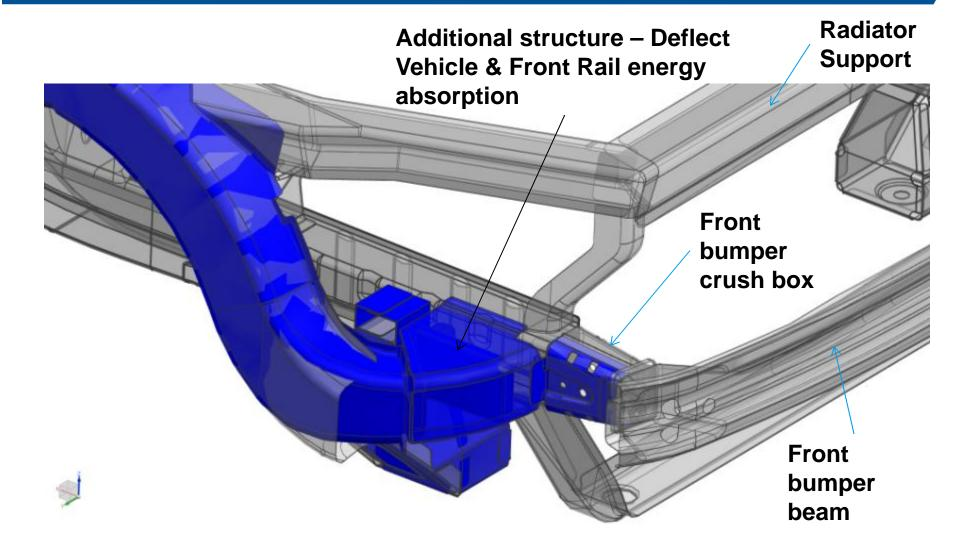
- Redesign front structure to 'Deflect' vehicle off the barrier (reduce impact velocity)
- 2. Add structure to 'Absorb' energy
- 3. 'Reinforce' the passenger compartment structure to reduce excessive deformation

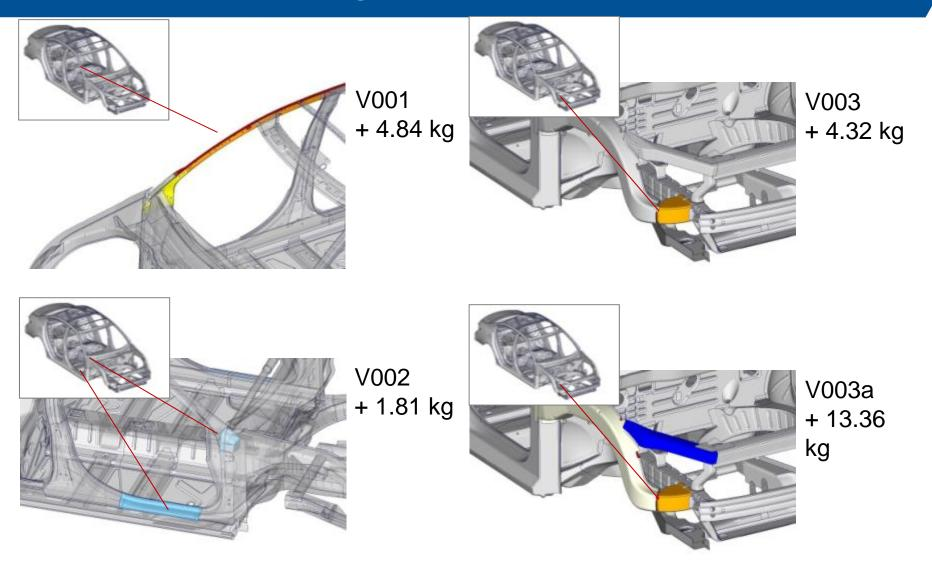
Figure 89: LWV Front Structure Load Paths

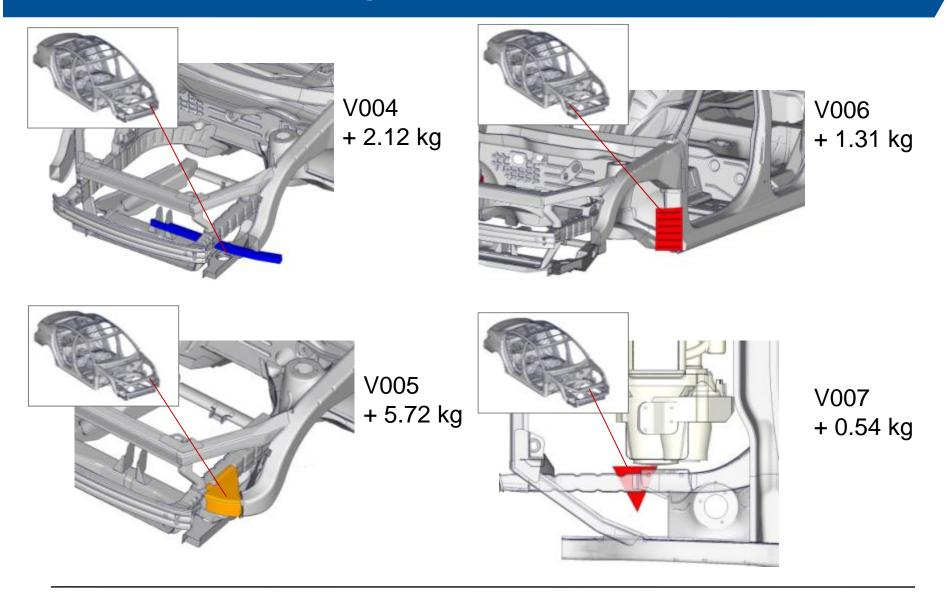




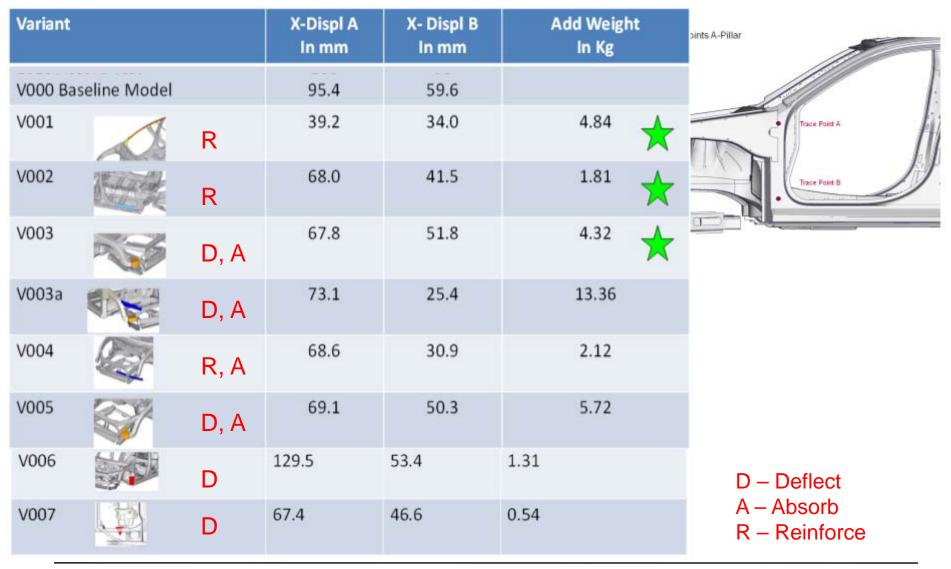




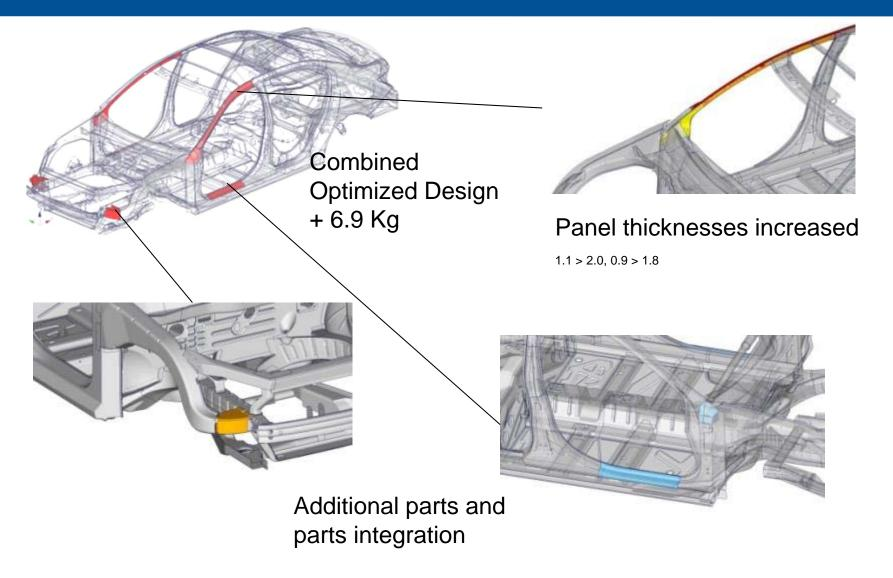




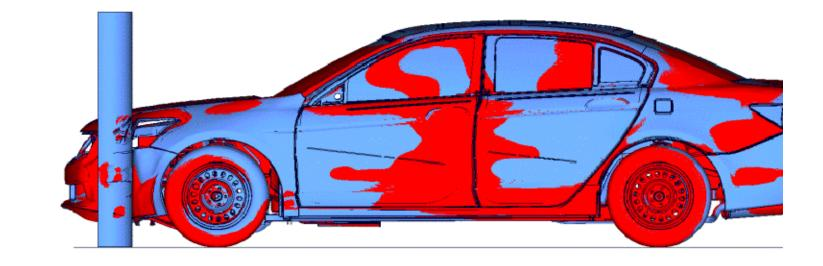
## IIHS SOL Test – Light Weight Vehicle Design Ideas- Selected for detailed design and optimization



#### IIHS SOL Test – Light Weight Vehicle Design Ideas- Optimized Design Solutions

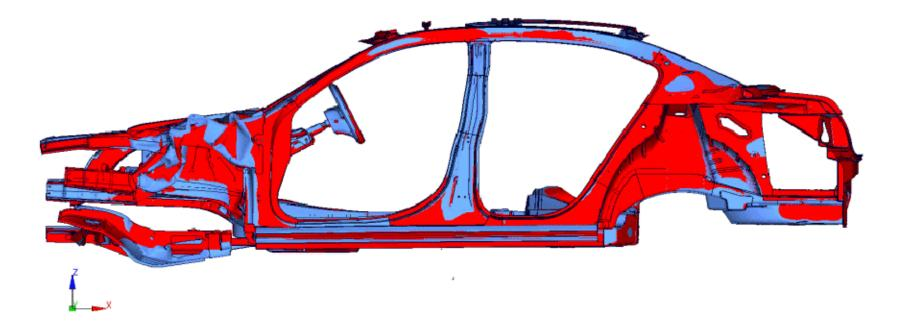


LWV 1.1 - baseline model
LWV 1.2 - baseline with SOL changes

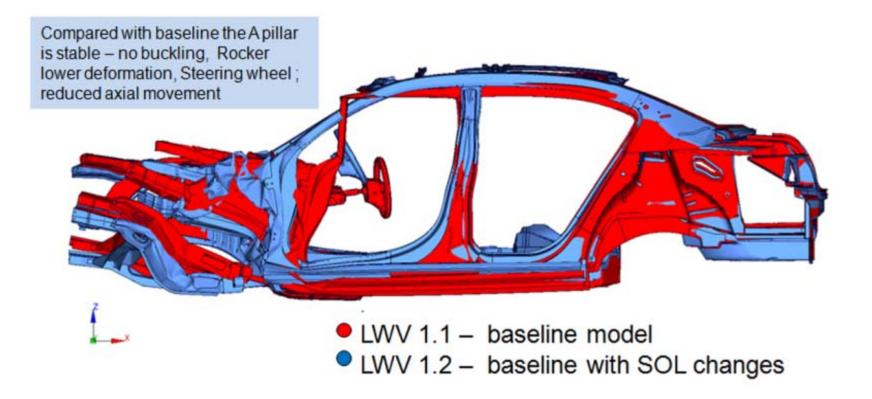


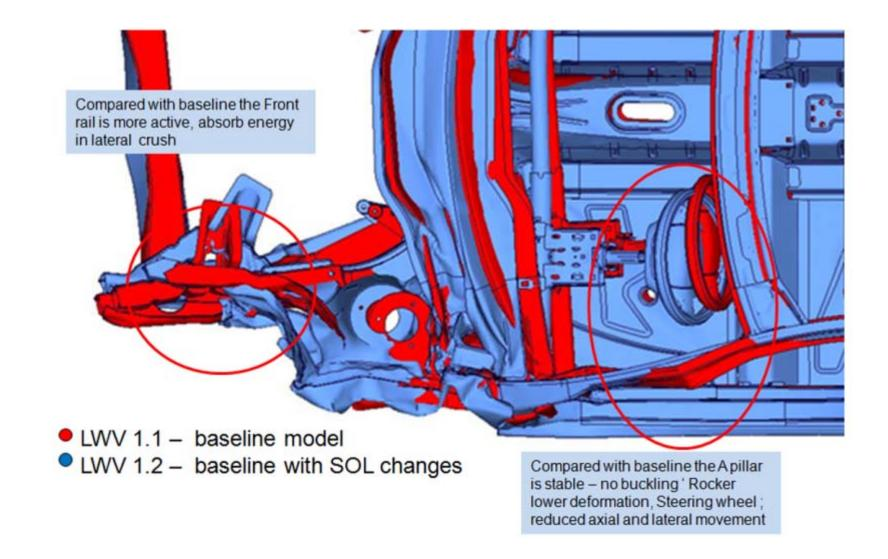
animation

LWV 1.1 - baseline model
LWV 1.2 - baseline with SOL changes

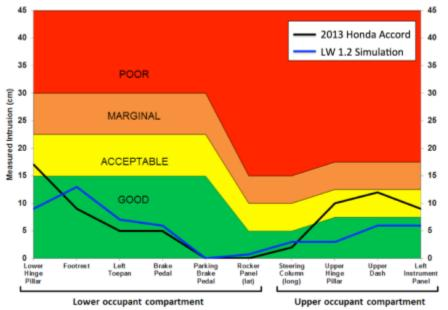


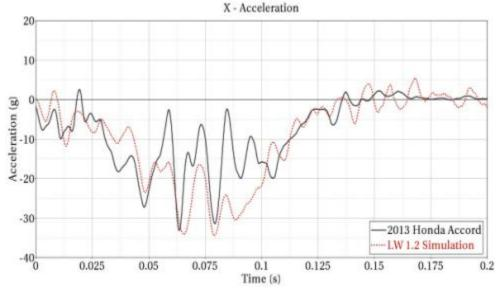
animation





## IIHS SOL Test – Light Weight Vehicle Results Comparison with 2013 Honda Accord test (CEN1229)





Intrusions of MY2013 Accord and the LWV 1.2 on the IIHS structural measuring scheme Crash pulse in the x-direction for the center of gravity of the MY2013 Honda Accord and the LWV 1.2 in IIHS SOL impact

### Light Weight Vehicle LSDYNA crash model Simulation Comparation for Other Impact Conditions

Simulation under different impact conditions were performed and results compared to the following full-scale crash tests:

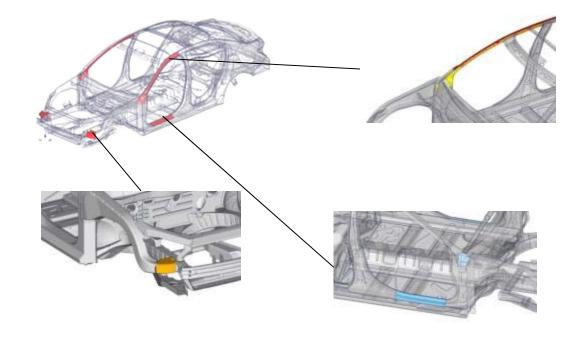
- 1. Frontal Full Wall 56 km/h
- 2. Lateral NCAP MDB 62 km/h
- 3. Frontal 40% Offset 64 km/h
- 4. IIHS Lateral MDB 50 km/h
- 5. Side Pole Impact km/hr
- 6. Roof Crush Quasi-static
- 7. Small Overlap (SOL) 64 km/h





#### IIHS SOL Test – Light Weight Vehicle Weight and Cost Increase to Meet SOL Requirements

Due to the design changes made to the LWV structure to meet SOL test requirements, the mass of the body structure increased by 6.90 kg with a cost increase of \$26.88. The cost is calculated for part manufacture and assembly to the body structure during body build (production volume 200,000 annual).



# Thank you for your time

#### Questions?

Harjinder 'Harry' Singh Director – Vehicle Lightweighting EDAG, Inc. 1875 Research Drive, Suite 200 Troy, MI 48083 Phone: (248) 588 3134 E-mail: <u>Harjinder.Singh@edag-us.com</u>